





CECC, CECC vs Alliance Cricket Team, ACT

CECC, CECC Won

Date: Sat 30 Mar 2013
Location: India - Karnataka
Match Type: 25 overs
Scorer: Goutham Chakravarthi LS

URL: http://www.crichq.com/matches/36753

CECC, CECC

Score **175-5**Overs **25.0**

BV Vengavasi A Joshi GR Rajagopalan GR Rajagopalan GG GS

LS Chakravarthi
JV Varghese
KP Pimputkar
SK K
S Rawal
SS Shoukath
VV Vikram
YB Bhagod

J Singh

Alliance Cricket Team, ACT

Score 164-8
Overs 25.0
Deepak
Shitu
Sharat
Rohit

P Mathur Vinay Unni Anoop Thomas Paddy

Tiru



Scorecards

1st Innings Ba	1st Innings Batting: CECC, CECC						SR
LS Chakravarthi	.111113.3111.21.43111//	c Vinay b Thomas	27	30	1	0	90.0
JV Varghese	//	b Paddy	0	5	0	0	0.0
SS Shoukath	1.11.2411.2.1241.1114212112	c Shitu b Shitu	50	46	5	0	108.7
KP Pimputkar	4.1//	b Shitu	5	9	1	0	55.56
GG GS	114.1.121121.1.142131//	run out (Thomas)	28	23	2	0	121.74
GR Rajagopalan	.412.11.4121.2122.22.2112131	not out	39	36	2	0	108.33
YB Bhagod	12	not out	3	2	0	0	150.0
Extras	(w 19, nb 1, b 1, lb 2)		23				
Total	(5 wickets; 25.0 overs)		175				7.00 RPO
Did Not Bat:["BV Vengavasi", "A Joshi", "GR Rajagopalan", "SK K", "S Rawal", "VV Vikram", "J Singh"] Fall of Wicket: 3-1 (JV Varghese 1.2 ov), 68-2 (LS Chakravarthi 10.5 ov), 83-3 (KP Pimputkar 13.4 ov), 96-4 (SS Shoukath 15.1 ov), 172-5 (GG GS 24.4 ov)							

Bowling: Alliance Cricket Team, ACT	0	М	R	W	EC	AV	EX
Unni	5.0	0	25	0	5.00	-	(w 3)
Paddy	4.0	0	31	1	7.75	31.00	(w 6, nb 1)
Anoop	2.0	0	14	0	7.00	-	
Sharat	1.0	0	11	0	11.00	-	(w 1)
Thomas	5.0	0	34	1	6.80	34.00	(w 3)
Shitu	5.0	0	31	2	6.20	15.50	(w 2)
Rohit	3.0	0	26	0	8.67	-	(w 2)



2nd Innings Ba	R	В	4's	6's	SR			
Vinay	4//	lbw b GR Rajagopalan	4	8	1	0	50.0	
Thomas	.14.//	b LS Chakravarthi	5	4	1	0	125.0	
Sharat	.#	c GR Rajagopalan b GR Rajagopalan	0	1	0	0	0.0	
Deepak	14114144.11.11.11	c A Joshi b GR Rajagopalan	39	49	6	0	79.59	
Rohit	11.12.1.41111121.11	run out (GR Rajagopalan)	38	49	4	0	77.55	
Paddy	.4.41111.1412.1262.122.//	c KP Pimputkar b SS Shoukath	36	27	3	1	133.33	
Shitu	#	c GR Rajagopalan b SS Shoukath	0	2	0	0	0.0	
Anoop	11.//	c GR Rajagopalan b GR Rajagopalan	2	3	0	0	66.67	
P Mathur	111211	not out	7	6	0	0	116.67	
Tiru	11431	not out	10	5	1	0	200.0	
Extras	(w 19, nb 3, lb 1)		23					
Total	(8 wickets; 25.0 overs)		164				6.56 RPO	
Did Not Bat:["Unni"] Fall of Wicket: 8-1 (Vinay 1.4 ov), 8-2 (Sharat 1.5 ov), 12-3 (Thomas 2.2 ov), 84-4 (Deepak 15.4 ov), 140-5 (Rohit 21.4 ov), 145-6 (Paddy 22.3 ov), 145-7 (Shitu 22.4 ov), 149-8 (Anoop 23.3 ov)								

Bowling: CECC, CECC	0	М	R	W	EC	AV	EX
GR Rajagopalan	3.2	0	14	1	4.20	14.00	(w 3)
LS Chakravarthi	4.4	0	20	1	4.29	20.00	(w 2, nb 1)
GR Rajagopalan	7.0	0	47	3	6.71	15.67	(w 4)
JV Varghese	2.0	0	13	0	6.50	-	
SS Shoukath	5.0	0	34	2	6.80	17.00	(w 2)
BV Vengavasi	2.0	0	24	0	12.00	-	(w 3, nb 2)
S Rawal	1.0	0	11	0	11.00	-	

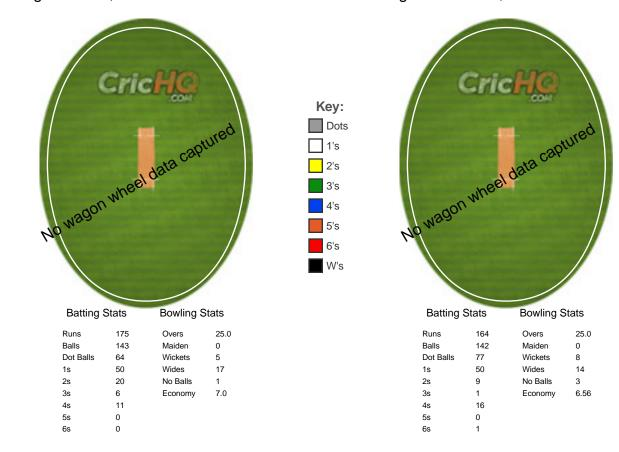


CECC, CECC 175-5	Team Report	Alliance Cricket Team, ACT 164-8
·	•	,
Syed Shoukath-50(46), Gaurav Ra 39(36), Gokul GS-28(23		Deepak -39(49), Rohit -38(49), Paddy -36(27)
Gokul GS, Gaurav Rajagopalan Goutham Chakravarthi, Syed Sl 65(66), Syed Shoukath, Kaustubh 15(66)	houkath- partnerships	Deepak , Rohit -72(91), Rohit , Paddy -56(40), P Mathur , Tiru -15(40)
0 0.0% of total overs	Maidens faced	0 0.0% of total overs
17 11.26% of total balls	s Wides faced	14 9.09% of total balls
1 0.66% of total balls	No Balls faced	3 1.95% of total balls
64 42.38% of total balls	s Dot Balls faced	77 50.0% of total balls
50 28.57% of total runs	s 1s scored	50 30.49% of total runs
20 22.86% of total runs	s 2s scored	9 10.98% of total runs
6 10.29% of total runs	3s scored	1 1.83% of total runs
11 25.14% of total runs	s 4s scored	16 39.02% of total runs
0 0.0% of total runs	5s scored	0 0.0% of total runs
0 0.0% of total runs	6s scored	1 3.66% of total runs
17 (25) 9.71% of total ru	ns Runs scored off 1st ball of over	27 (25) 16.46% of total runs
31 (25) 17.71% of total ru	uns Runs scored off 2nd ball of over	26 (25) 15.85% of total runs
23 (25) 13.14% of total ru	uns Runs scored off 3rd ball of over	24 (25) 14.63% of total runs
23 (25) 13.14% of total ru	uns Runs scored off 4th ball of over	15 (25) 9.15% of total runs
22 (25) 12.57% of total ru	uns Runs scored off 5th ball of over	10 (25) 6.1% of total runs
22 (25) 12.57% of total ru	uns Runs scored off 6th ball of over	22 (25) 13.41% of total runs
12 (12) 6.86% of total ru	ns Runs scored off 7th ball of over	7 (12) 4.27% of total runs
1 (4) 0.57% of total run	s Runs scored off 8th ball of over	6 (4) 3.66% of total runs
0 (1) 0.0% of total runs	Runs scored off 9th ball of over	4 (2) 2.44% of total runs
1 (1) 0.57% of total run	s Runs scored off 10th ball of over	



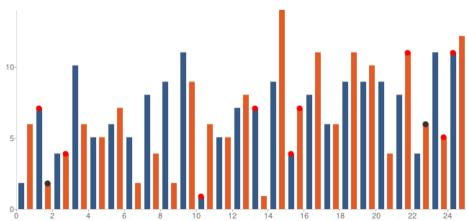
1st Innings - CECC, CECC

2nd Innings - Alliance..., ACT

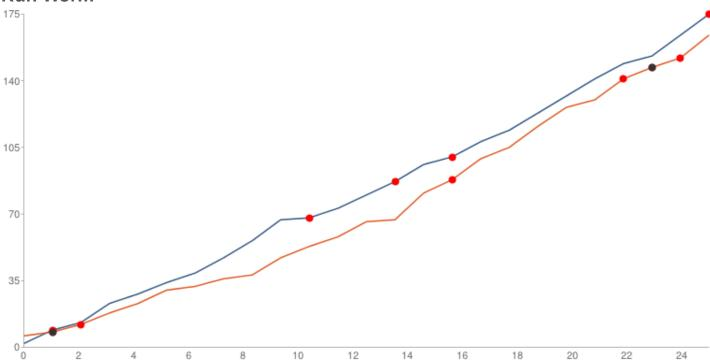




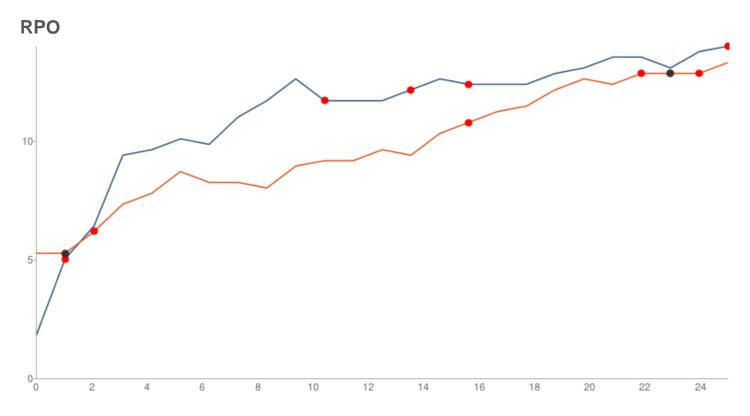
Manhattan



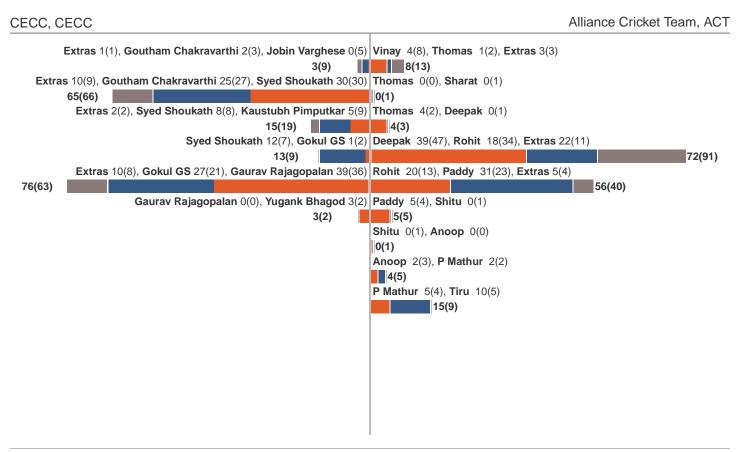
Run Worm







Match Partnerships



Fujitsu Heat Pumps MVP Leaderboard



GR Rajagopalan First Place **23.46** MVP Points



1 GR Rajagopalan 23.46 CECC, CECC	
3.0	
2 SS Shoukath 18.18 CECC, CECC	
Paddy 13.03 Alliance Cricket Team,	ACT
4 GR Rajagopalan 10.58 CECC, CECC	
5 Shitu 10.38 Alliance Cricket Team,	ACT
6 LS Chakravarthi 9.81 CECC, CECC	
7 GG GS 8.4 CECC, CECC	
8 Thomas 8.12 Alliance Cricket Team,	ACT
9 Deepak 6.28 Alliance Cricket Team,	ACT
10 Rohit 5.25 Alliance Cricket Team,	ACT
11 KP Pimputkar 2.79 CECC, CECC	
12 A Joshi 2.0 CECC, CECC	
13 Vinay 1.64 Alliance Cricket Team,	ACT
Tiru 1.61 Alliance Cricket Team,	ACT
15 YB Bhagod 1.47 CECC, CECC	



Rank	Player	MVP Points	Team
16	P Mathur	1.13	Alliance Cricket Team, ACT
17	SK K	1.0	CECC, CECC
18	J Singh	1.0	CECC, CECC
19	VV Vikram	1.0	CECC, CECC
20	JV Varghese	0.35	CECC, CECC
21	S Rawal	-0.1	CECC, CECC
22	BV Vengavasi	-0.2	CECC, CECC
23	Anoop	-0.38	Alliance Cricket Team, ACT
24	Unni	-0.5	Alliance Cricket Team, ACT
25	Sharat	-1.1	Alliance Cricket Team, ACT



1st Innings: 175-5 (25.0 Overs)

Bowling: Alliance Cricket Team, ACT

Power Play	Over	Runs	Balls	Wicket	RPO	Total	Bowler
	1	2	. 1 wd	0	0.92	2	Unni
	2	7	1 W. wd nb 1 wd. wd. 1	1	2.45	9	Paddy
	3	4	wd. 1 . 1 1	1	3.12	13	Unni
	4	10	31.wd.3.2	1	4.45	23	Paddy
	5	5	14	1	4.67	28	Unni
	6	6	1111.2	1	4.86	34	Anoop
	7	5	wd 1 . 2 .	1	4.78	39	Unni
	8	8	.431	1	5.22	47	Anoop
	9	9	2411.1	1	5.6	56	Unni
	10	11	wd. 1 1 1 1 4 2	1	6.0	67	Sharat
	11	1	wd W	2	5.59	68	Thomas
	12	5	1 4 .	2	5.62	73	Shitu
	13	7	. wd 2 1 wd. 1 1	2	5.58	80	Thomas
	14	7	21.W.13	3	5.8	87	Shitu
	15	9	4 4 1 .	3	6.0	96	Thomas
	16	4	W 4	4	5.88	100	Shitu
	17	8	wd wd. 1 . 1 4 .	4	5.89	108	Rohit
	18	6	wd. 2 . 1 1 1 .	4	5.95	114	Shitu
	19	9	.41121	4	6.15	123	Rohit
	20	9	. wd. 2 1 2 1 1	4	6.24	132	Shitu
	21	9	2122.2	4	6.41	141	Rohit
	22	8	. 1 2 lb. 2 1	4	6.48	149	Thomas
	23	4	. wd. wd 1 by.	4	6.29	153	Paddy
	24	11	121421	4	6.56	164	Thomas
	25	11	331112	5	6.73	175	Paddy



2nd Innings: 164-8 (25.0 Overs) Bowling: CECC, CECC

Power Play	Over	Runs	Balls	Wicket	RPO	Total	Bowler
	1	6	. wd . wd 4	0	2.57	6	Gautam Rajagopalan Goutham Chakravarthi
	2	2	wd 1 . W. W	2	2.53	8	Gaurav Rajagopalan
	3	4	4 W	3	3.0	12	Goutham Chakravarthi
	4	6	wd 1	3	3.48	18	Gaurav Rajagopalan
	5	5	. nb4	3	3.73	23	Goutham Chakravarthi
	6	7	wd 1 4 1	3	4.19	30	Gaurav Rajagopalan
	7	2	wd. 1	3	3.92	32	Goutham Chakravarthi
	8	4	4	3	4.0	36	Jobin Varghese
	9	2	1.1.	3	3.8	38	Syed Shoukath
	10	9	4 4 . 1	3	4.27	47	Jobin Varghese
	11	6	1 . 1 wd 1 2	3	4.36	53	Syed Shoukath
	12	5	1 . 1 wd 1 wd	3	4.35	58	Gautam Rajagopalan
	13	8	14wd.11	3	4.66	66	Syed Shoukath
	14	1	1	3	4.47	67	Gautam Rajagopalan
	15	14	. lb. nb2 nb1 1 1 1 1 4	3	4.91	81	Badrinarayana Vengavasi
	16	7	1 1 1 W 4	4	5.18	88	Gautam Rajagopalan
	17	11	2 1 . 4 wd. wd. wd. 1 .	4	5.35	99	Badrinarayana Vengavasi
	18	6	1 1 wd 1 1	4	5.48	105	Gaurav Rajagopalan
	19	11	11.144	4	5.8	116	Sunith Rawal
	20	10	4141	4	6.0	126	Gaurav Rajagopalan
	21	4	12.1	4	5.91	130	Goutham Chakravarthi
	22	11	262.1.	5	6.13	141	Gaurav Rajagopalan
	23	6	2 2 W. W. 1 1	7	6.13	147	Syed Shoukath
	24	5	1 1 W. 1 1 1	8	6.08	152	Gaurav Rajagopalan
	25	12	432111	8	6.31	164	Syed Shoukath

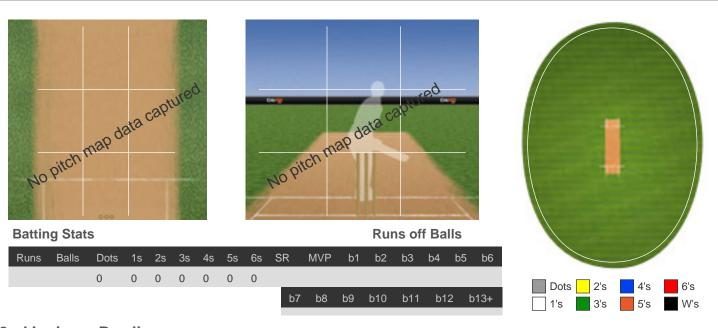


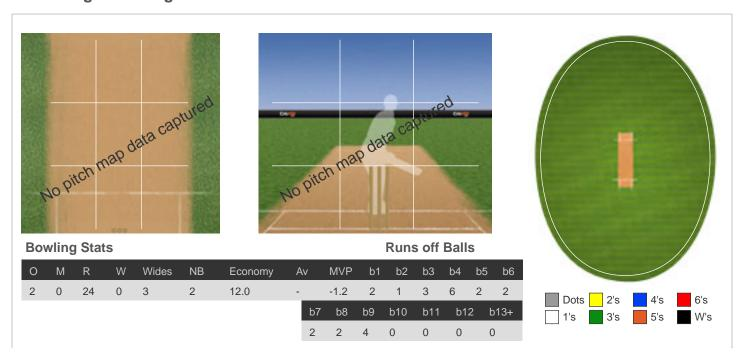
BV Vengavasi

Team: CECC, CECC Played: 2013-03-30 Batting Hand: R/H Batsmen Bowling hand: R/H Bowler Leg Spin



1st Innings: Batting






Cression


A Joshi

Team: CECC, CECC Played: 2013-03-30



1st Innings: Batting






GR Rajagopalan


Team: CECC, CECC Played: 2013-03-30 Batting Hand: R/H Batsmen Bowling hand: R/H Bowler Off Spin



1st Innings: Batting








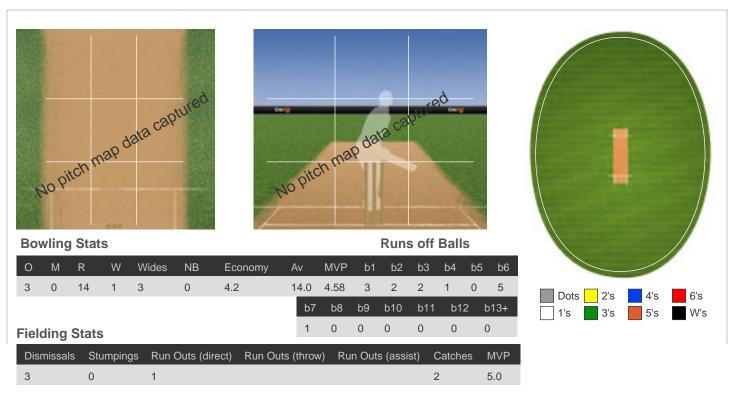
GR Rajagopalan

Team: CECC, CECC Played: 2013-03-30 Batting Hand: R/H Batsmen Bowling hand: R/H Bowler Medium Fast



1st Innings: Batting








GG GS

Team: CECC, CECC Played: 2013-03-30 Batting Hand: R/H Batsmen



1st Innings: Batting







LS Chakravarthi


Team: CECC, CECC Played: 2013-03-30 Batting Hand: R/H Batsmen


Bowling hand: R/H Bowler Medium Fast

Age: 31

9.81 Pts

1st Innings: Batting






JV Varghese


Team: CECC, CECC Played: 2013-03-30 Batting Hand: R/H Batsmen Bowling hand: R/H Bowler Medium Fast



1st Innings: Batting








KP Pimputkar


Team: CECC, CECC Played: 2013-03-30 Batting Hand: R/H Batsmen Bowling hand: R/H Bowler Fast



1st Innings: Batting











SK K

Team: CECC, CECC Played: 2013-03-30 Batting Hand: R/H Batsmen Bowling hand: R/H Bowler Medium



1st Innings: Batting






Concession


S Rawal

Team: CECC, CECC Played: 2013-03-30



1st Innings: Batting






SS Shoukath


Team: CECC, CECC Played: 2013-03-30 Batting Hand: R/H Batsmen Bowling hand: R/H Bowler Medium Fast



1st Innings: Batting








Cri Cita


VV Vikram

Team: CECC, CECC Played: 2013-03-30



1st Innings: Batting






CHC 300


YB Bhagod

Team: CECC, CECC Played: 2013-03-30 Batting Hand: R/H Batsmen



1st Innings: Batting









J Singh

Team: CECC, CECC Played: 2013-03-30



1st Innings: Batting






Cric 10

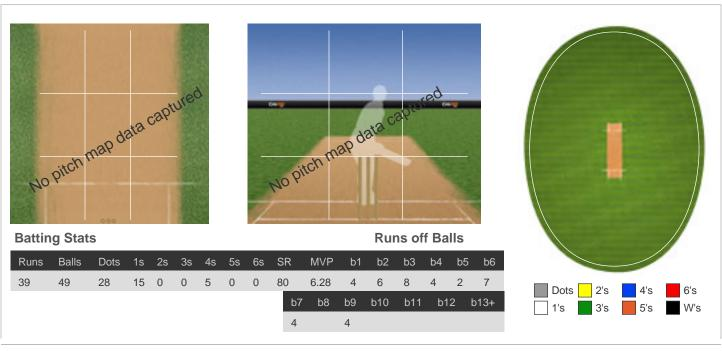
Deepak

Team: Alliance Cricket Team, ACT Played: 2013-03-30



1st Innings: Bowling





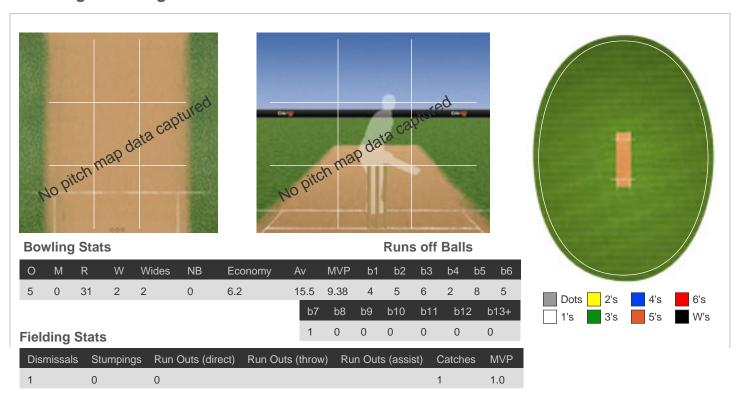
Cricion


Shitu

Team: Alliance Cricket Team, ACT Played: 2013-03-30



1st Innings: Bowling





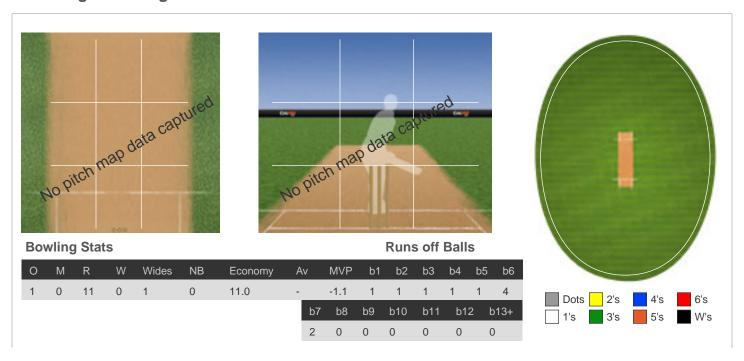
Crical


Sharat

Team: Alliance Cricket Team, ACT Played: 2013-03-30



1st Innings: Bowling





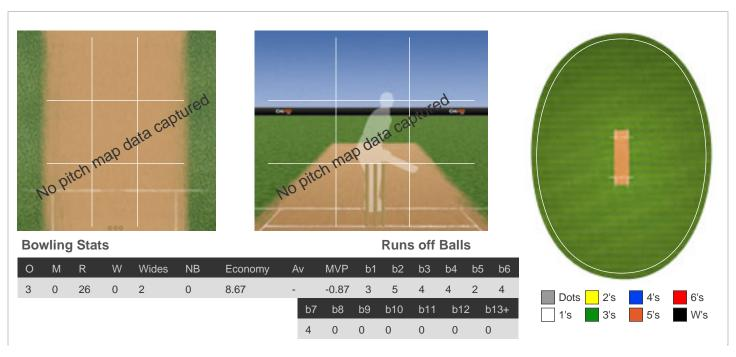
Crical

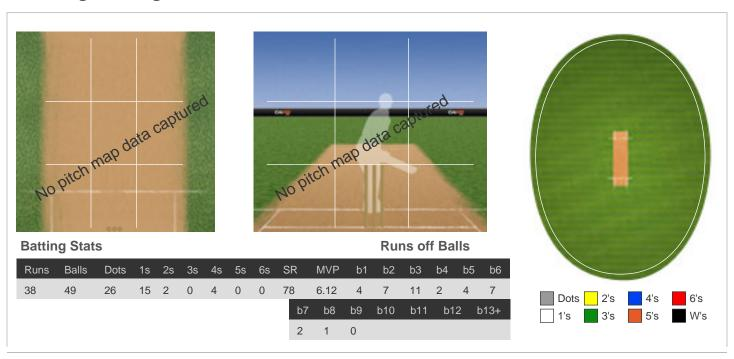
Rohit

Team: Alliance Cricket Team, ACT Played: 2013-03-30



1st Innings: Bowling






Cric W

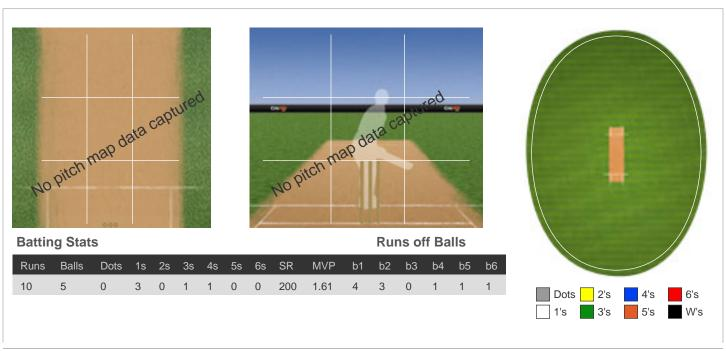
Tiru

Team: Alliance Cricket Team, ACT Played: 2013-03-30



1st Innings: Bowling





Crical


P Mathur

Team: Alliance Cricket Team, ACT Played: 2013-03-30



1st Innings: Bowling






Cricio

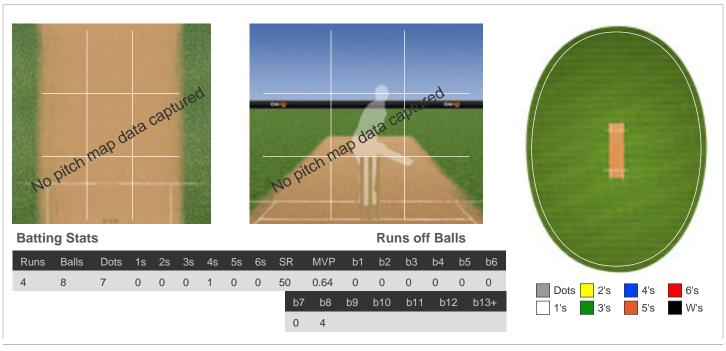
Vinay

Team: Alliance Cricket Team, ACT Played: 2013-03-30



1st Innings: Bowling






Cric 10

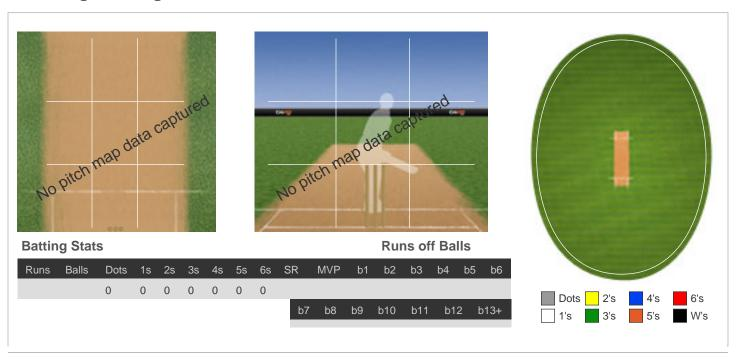
Unni

Team: Alliance Cricket Team, ACT Played: 2013-03-30



1st Innings: Bowling





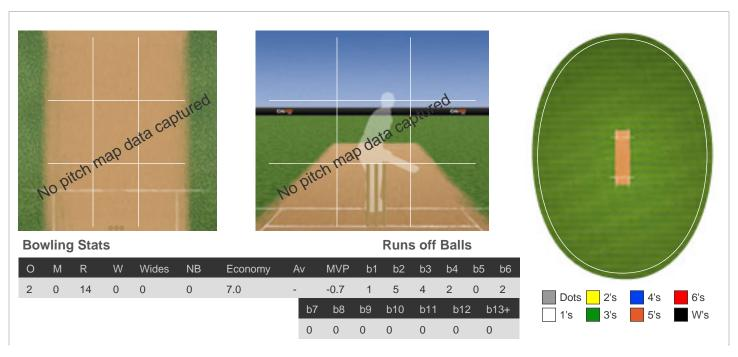
Cric 10


Anoop

Team: Alliance Cricket Team, ACT Played: 2013-03-30



1st Innings: Bowling





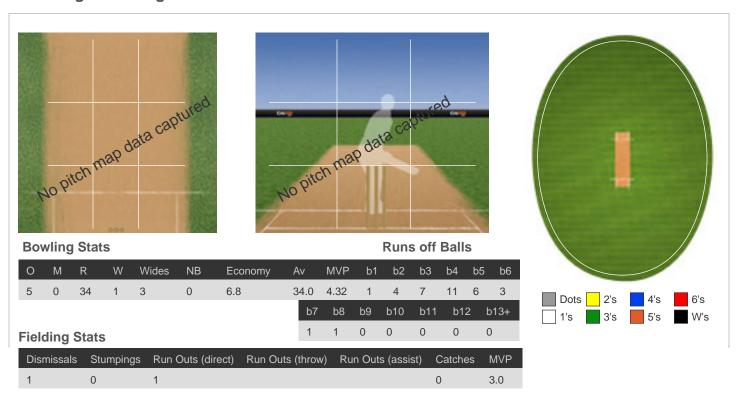
Crit 300


Thomas

Team: Alliance Cricket Team, ACT Played: 2013-03-30



1st Innings: Bowling






Cric 10

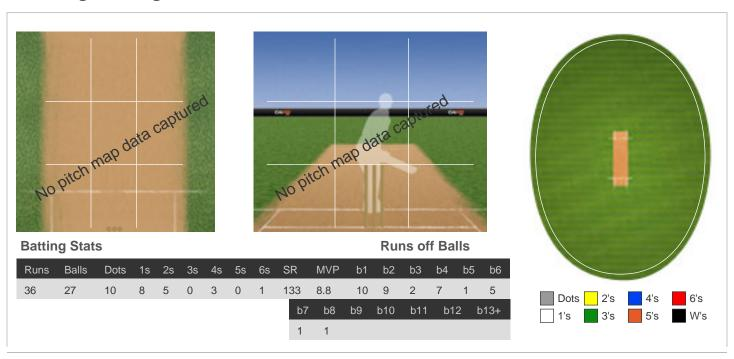
Paddy

Team: Alliance Cricket Team, ACT Played: 2013-03-30



1st Innings: Bowling





lotes:	
	—

